

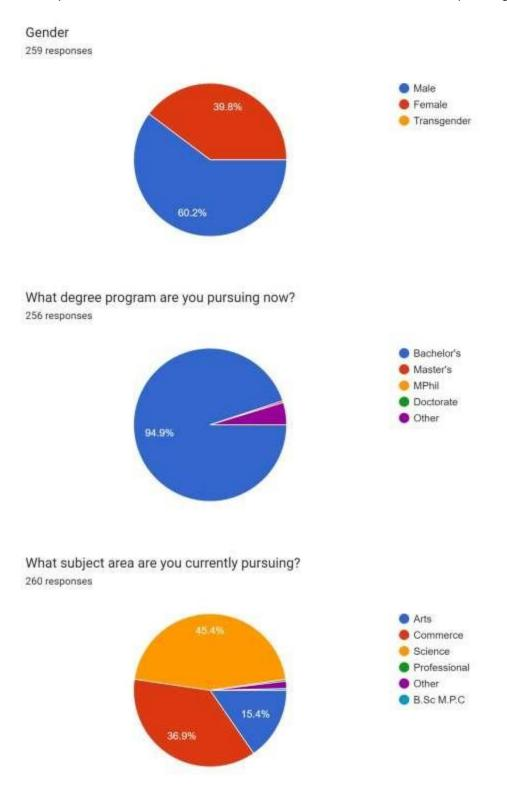
### **Report On**

### **STUDENT SATISFACTION SURVEY:2022-23**

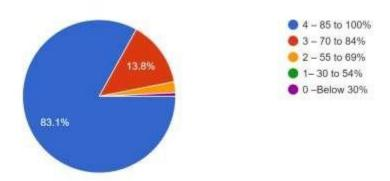
**Prepared By** 

**Internal Quality Assurance Cell** 

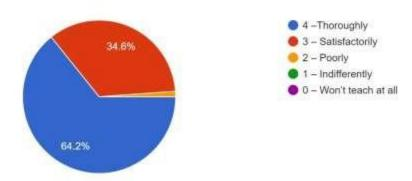
Student Satisfaction Survey was conducted at the end of the academic year 2022-23 in online mode. A total of 259 students responded to the survey. The questionnaire is in accordance with the one prescribed in NAAC website. The results are shown below in pie diagrams.



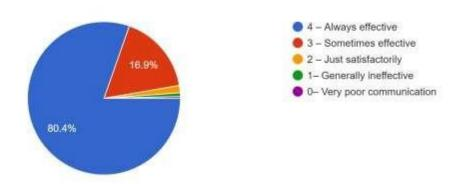
## How much of the syllabus was covered in the class? 260 responses



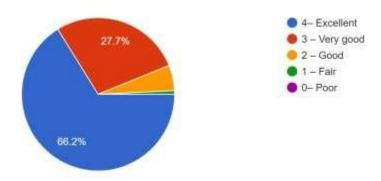
### How well did the teachers prepare for the classes?



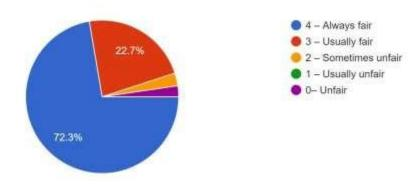
### 3. How well were the teachers able to communicate? 260 responses



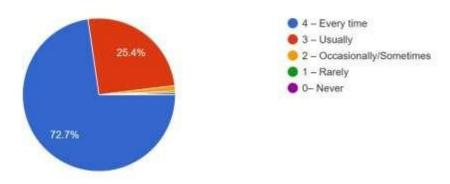
## 4. The teacher's approach to teaching can best be described as 260 responses



## 5. Fairness of the internal evaluation process by the teachers. 260 responses

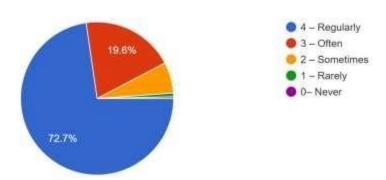


#### 6. Was your performance in assignments discussed with you? 260 responses



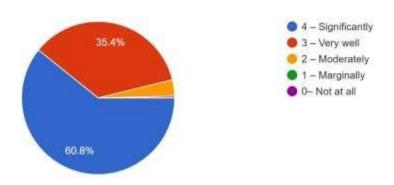
 The institute takes active interest in promoting internship, student exchange, field visit opportunities for students.

260 responses

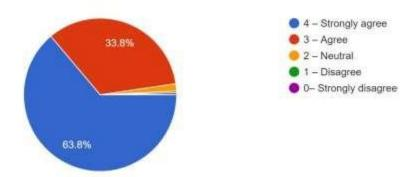


8. The teaching and mentoring process in your institution facilitates you in cognitive, social and emotional growth.

260 responses

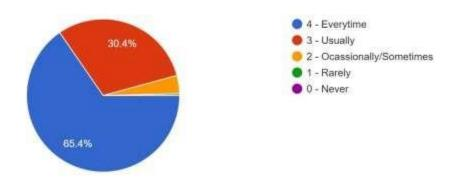


The institution provides multiple opportunities to learn and grow.
 260 responses

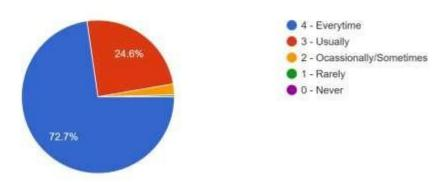


#### Teachers inform you about your expected competencies, course outcomes and programme outcomes.

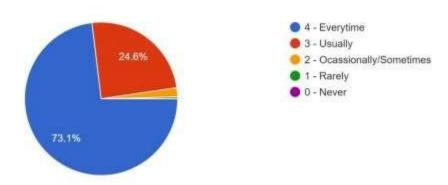
260 responses



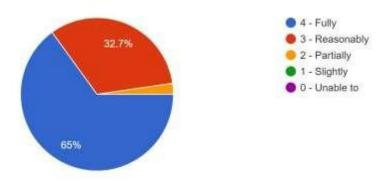
## 11. Your mentor does a necessary follow-up with an assigned task to you. 260 responses



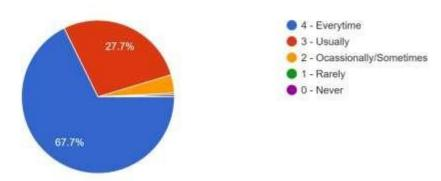
## 12. The teachers illustrate the concepts through examples and applications. 260 responses



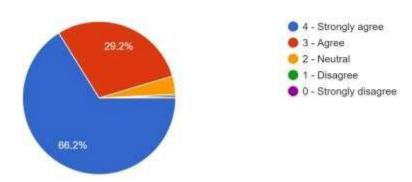
13. The teachers identify your strengths and encourage you with providing right level of challenges. 260 responses



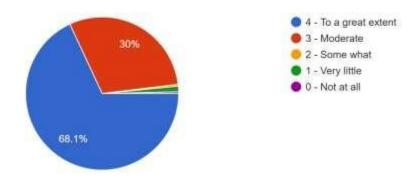
14. Teachers are able to identify your weaknesses and help you to overcome them. 260 responses



15. The institution makes effort to engage students in the monitoring, review and continuous quality improvement of the teaching learning process.
260 responses

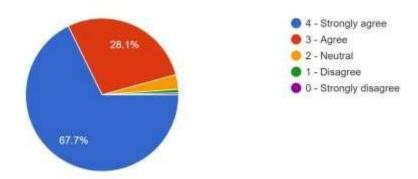


16. The institute/ teachers use student centric methods, such as experiential learning, participative learning and problem solving methodologies for enhancing learning experiences.
260 responses

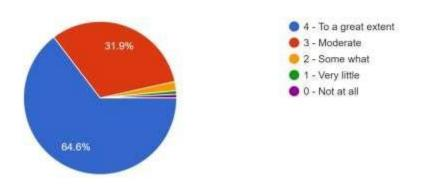


17. Teachers encourage you to participate in extracurricular activities. 260 responses

260 responses

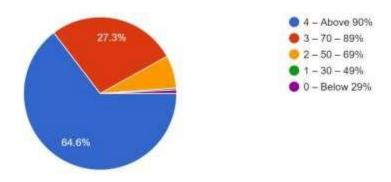


18. Efforts are made by the institute/ teachers to inculcate soft skills, life skills and employability skills to make you ready for the world of work.

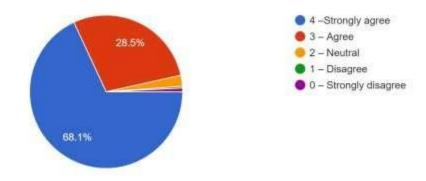


# 19. What percentage of teachers use ICT tools such as LCD projector, Multimedia, etc. while teaching.

260 responses



### The overall quality of teaching-learning process in your institute is very good. 260 responses



On analyzing the results, it is found that the college needs to improve in the following points.

- Very few of the Lecturers are lagging behind in completing the syllabus.
- There is a need to improve preparation for the class.
- Student Exchange programs and Field visits need to be given more importance.
- Some of the mentors need to put little more effort in taking care of their wards.

### **Action Taken Report**

The IQAC, in a meeting with all the teaching staff convened to analyze the results has put forward the following resolutions to be followed in the ensuing academic year to improve over the drawbacks observed.

- Every Lecturer shall complete the syllabus one week before the last instruction day.
- Each department shall conduct atleast one field visit in the next year.
- Each mentor should interact with his wards atleast once every two weeks.

**End of the Report** 

Principal
SGK Govt. Degree College
Vinukonds - 522647
Palnadu Dist., A.P.